
Molecular BioSystems

www.molecularbiosystems.org

RSC Publishing is a not-for-profit publisher and a division of the Royal Society of Chemistry. Any surplus made is used to support charitable activities aimed at advancing the chemical sciences. Full details are available from www.rsc.org

IN THIS ISSUE

ISSN 1742-206X CODEN MBOIBW 2(9) 393-448 (2006)



Cover

See Kenji Usui, Kin-ya Tomizaki and Hisakazu Mihara, page 417. The data generated from protein fingerprints (middle) with an α -helical peptide microarray (under) were analyzed using several statistical methods (upper) to discriminate target proteins. Image reproduced with permission of Hisakazu Mihara *et al.*, from *Mol. BioSyst.*, 2006, **2**, 417.

CHEMICAL BIOLOGY

B33

Drawing together research highlights and news from all RSC publications, *Chemical Biology* provides a 'snapshot' of the latest developments in chemical biology, showcasing newsworthy articles and significant scientific advances.



September 2006/Volume 1/Issue 9

www.rsc.org/chembiology

HOT OFF THE PRESS

399

Hot off the Press

Topics highlighted in this month's *Hot off the Press* include uncommon roles of HDAC1 in steroid receptor-mediated transcriptions, a novel post-translational protein modification mediated by nitrated fatty acids and targeting retroviral zinc finger–DNA interactions.

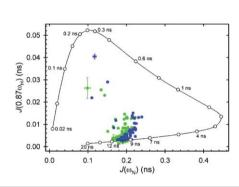


OPINION




HIGHLIGHTS

406



411



Learning to fly-getting the best out of microarrays

Steven Russell

Microarrays are becoming pervasive in biology and can offer unparalleled insights into biological processes. This article suggests that a more considered approach to the design of array probe sequences can substantially improve the technology.

In-cell protein dynamics

Julie E. Bryant

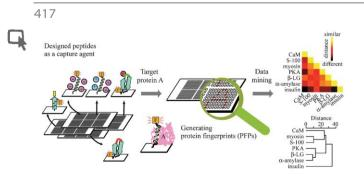
Studies of structure, stability, and dynamics are frequently used to help explain how proteins function at the atomic level while intracellular studies of processes such as metabolism and the cell cycle are used to help explain biology. However, the connection between events in cells and atomic-level protein chemistry has yet to occur. In-cell NMR allows for the study of proteins in the crowded environment of living cells and, more specifically, yields quantitative information about protein backbone dynamics.

Is the future biology Shakespearean or Newtonian?

Ovidiu Lipan* and Wing H. Wong

"Cells do not care about mathematics" thus concluded a biologist friend after a discussion on the future of biology. And indeed, why should they care? But if we exchange the word "cell" with "rock", "Moon" or "electrons", do we have to change the sentence also? Starting from this line of thought, we review some recent developments in understanding the stochastic behavior of biological systems. We emphasize the importance of a molecular Signal Generator in the study of genetic networks.

COMMUNICATION



Protein-fingerprint data mining of a designed α -helical peptide array

Kenji Usui, Kin-ya Tomizaki and Hisakazu Mihara*

The data generated from protein fingerprints with an α -helical peptide array were analyzed using several statistical methods such as hierarchical clustering analysis and principal component analysis to discriminate target proteins.

PAPER

421

Whole genome expression profiling using DNA microarray for determining biocompatibility of polymeric surfaces

Michael Stangegaard, Z. Wang, J. P. Kutter, M. Dufva* and A. Wolff

Gene expression profiles can detect differences in cells grown on different surfaces that are not detected by other biocompatibility parameters such as growth, cell adhesion, morphology and hydrophobicity. HeLa cells grown on SU-8 patterned into biocompatible and bioincompatible areas.

BOOK CHAPTER

AUTHOR INDEX Bryant, Julie E., 406

Dufva, M., 421

Griffen, Ed J., 429

Burrows, Jeremy N., 429

429

Fragment screening: an introduction

Andrew R. Leach, Michael M. Hann, Jeremy N. Burrows and Ed J. Griffen

This is Chapter 5 of the book *Structure-based Drug Discovery* which forms part of the RSC Biomolecular Sciences series. More information about this book and the whole series is available from www.rsc.org/biomolecularsciences or the RSC Sales team, email: sales@rsc.org.

Mihara, Hisakazu, 417 Russell, Steven, 402 Stangegaard, Michael, 421 Tomizaki, Kin-ya, 417

Usui, Kenji, 417 Wang, Z., 421 Wolff, A., 421 Wong, Wing H., 411

Lipan, Ovidiu, 411 Tomizaki, Kin-ya, 417

FREE E-MAIL ALERTS AND RSS FEEDS

Contents lists in advance of publication are available on the web *via* www.rsc.org/molecularbiosystems - or take advantage of our free e-mail alerting service (www.rsc.org/ej_alert) to receive notification each time a new list becomes available.

Hann, Michael M., 429

Leach, Andrew R., 429

Kutter, J. P., 421

RSS Try our RSS feeds for up-to-the-minute news of the latest research. By setting up RSS feeds, preferably using feed reader software, you can be alerted to the latest Advance Articles published on the RSC web site. Visit www.rsc.org/publishing/technology/rss.asp for details.

ADVANCE ARTICLES AND ELECTRONIC JOURNAL

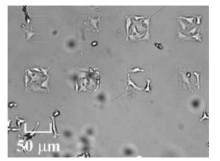
Free site-wide access to Advance Articles and the electronic form of this journal is provided with a full-rate institutional subscription. See www.rsc.org/ejs for more information.

* Indicates the author for correspondence: see article for details.

Electronic supplementary information (ESI) is available *via* the online article (see http://www.rsc.org/esi for general information about ESI).

This journal is © The Royal Society of Chemistry 2006






Pioneers in Miniaturisation Prize

Awarded to encourage and advance research in the field of miniaturisation at the micro- and nano-scale

Sponsored by Lab on a Chip and Corning Incorporated





CALL FOR NOMINATIONS

Spanning a variety of disciplines, this prize recognises outstanding achievements and significant contributions by a younger scientist to the understanding and advancement of micro- and nano-scale science

Deadline 30th September 2006

The recipient will receive \$5000 to support their continued contribution to the field.

As a leading-edge science and technology organisation, Corning Incorporated rewards, recognises and encourages the development of miniaturisation in the chemical and biological sciences and promotes interdisciplinary research required for the most significant innovations in this area. The decision will be made by committee and the recipient will be announced at μ TAS 2006, in Tokyo, Japan.

Committee Members: Andreas Manz ISAS, Dortmund, Germany Takehiko Kitamori University of Tokyo, Japan Klavs Jensen MIT, USA Harp Minhas Lab on a Chip, UK

Go online to find out more

Registered Charity Number: 207

RSCPublishing

CORNING

www.rsc.org/loc/pioneerprize